DoT: An efficient Double Transformer for NLP tasks with tables

Syrine Krichene¹, Thomas Müller², Julian Martin Eisenschlos¹

Google Research, Zürich¹

{syrinekrichene,eisenjulian}@google.com
Symanto Research, Valencia, Spain²
thomas.mueller@symanto.com

Abstract

Transformer-based approaches have been successfully used to obtain state-of-the-art accuracy on natural language processing (NLP) tasks with semi-structured tables. These model architectures are typically deep, resulting in slow training and inference, especially for long inputs. To improve efficiency while maintaining a high accuracy, we propose a new architecture, DoT, a double transformer model, that decomposes the problem into two sub-tasks: A shallow pruning transformer that selects the top-K tokens, followed by a deep task-specific transformer that takes as input those K tokens. Additionally, we modify the task-specific attention to incorporate the pruning scores. The two transformers are jointly trained by optimizing the task-specific loss. We run experiments on three benchmarks, including entailment and question-answering. We show that for a small drop of accuracy, *DoT* improves training and inference time by at least 50%. We also show that the pruning transformer effectively selects relevant tokens enabling the end-to-end model to maintain similar accuracy as slower baseline models. Finally, we analyse the pruning and give some insight into its impact on the task model.

1 Introduction

Recently, transfer learning with large-scale pretrained language models has been successfully used to solve many NLP tasks (Devlin et al., 2019; Radford et al., 2019; Liu et al., 2019). In particular, transformer models have been used to solve tasks that include semi-structured table knowledge, such as table question answering (Herzig et al., 2020) and entailment (Wenhu et al., 2019; Eisenschlos et al., 2020) – a binary classification task to support or refute a sentence based on the table's content.

While transformer models lead to significant improvements in accuracy, they suffer from high computation and memory cost, especially for large inputs. The total computational complexity per layer for self-attention is $O(n^2d)$ (Vaswani et al., 2017), where n is the input sequence length, and d is the embedding dimension. Using longer sequence lengths translates into increased training and inference time.

Improving the computational efficiency of transformer models has recently become an active research topic. To the best of our knowledge, the only technique that was applied to NLP tasks with semistructured tables is heuristic pruning. Eisenschlos et al. (2020) show on the TABFACT data set (Wenhu et al., 2019) that using heuristic pruning accelerates the training time while achieving a similar accuracy. This raises the question of whether a better pruning strategy can be learned.

We propose to use DoT, a double transformer model (Figure 1): A first transformer – which we call *pruning transformer* – selects k tokens given a query and a table and a task-specific transformer solves the task based on these tokens. Decomposing the problem into two simpler tasks imposes additional structure that makes training more efficient: The first model is shallow, allowing the use of long input sequences at moderate cost, and the second model is deeper and uses the shortened input that solves the task. The combined model achieves a better efficiency-accuracy trade-off.

The pruning transformer is based on the TAPAS QA model (Herzig et al., 2020). TAPAS answers questions by selecting tokens from a given table. This problem is quite similar to the pruning task. The second transformer is a task-specific model adapted for each task to solve: We use another TAPAS QA model for QA and a classification model (Eisenschlos et al., 2020) for entailment. In Section 2, we explain how we jointly learn both models by incorporating the pruning scores into the attention mechanism.

DoT achieves a better trade-off between effi-

^{*}Work done at Google Research.

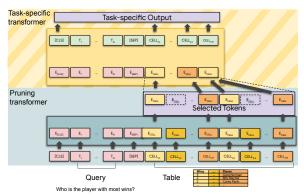


Figure 1: Pruning with a double transformer DoT. The pruning model selects the k most relevant tokens and passes them to the task model. The pruning model is small, allowing the use of long input sequences.

ciency and accuracy on three datasets. We show that the pruning transformer selects relevant tokens, resulting in higher accuracy for longer input sequences. We study the meaning of relevant tokens and show that the selection is deeply linked to solving the main task by studying the answer token scores. We open source the code in http://github.com/google-research/tapas.

2TheDoT**Model**

As show in Figure 1, the double transformer DoT is composed of two transformers: the *pruning* transformer selects the most relevant k tokens followed by a task-specific model that operates on the selected tokens to solve the task. The two transformers are learned jointly. DoT loss is detailed in Appendix A.2. We explore learning the pruning model using an additional loss in Appendix C.2.

Let q be the query (or statement) and T the table. The transformer takes as input the embedding $E = [E_{[CLS]}; E_q; E_{[SEP]}; E_T]$, composed of the query and table embeddings. The pruning transformer computes the probability P(t|q,T) of the token t being relevant to solve the example. We derive the pruning score $s_t = \log(P(t|q,T))$ and keep the top-k tokens. The pruning scores are then passed to the task transformer as shown in Figure 2.

To enable the joint learning, we change the attention scores of the task model. For a normal transformer (Vaswani et al., 2017), given the input embedding E_t at position t, for each layer and attention head, the self-attention output is given by a linear combination of the value vector projections using the attention matrix.

Each row of the attention matrix is obtained by a softmax on the attention scores $z^{<t,t'>}$ given by

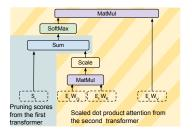


Figure 2: Scaled dot product attention of the task model. We change the attention architecture (Vaswani et al., 2017) – the dashed bloc – by adding the pruning scores – the solid bloc. The pruning scores affect the task model's attention in all layers. This enables back propagation for both models based on a single loss.

$$z^{\langle t,t'\rangle} = \frac{E_t W_Q^\top (E_{t'} W_K^\top)^\top}{\sqrt{d_k}} \qquad (1)$$

where W_Q and W_K represent the query and key projections for that layer and head. In our task model we add a negative bias term and replace this equation with

$$z^{|s_t} = z^{} + s_t \tag{2}$$

Thus, the attention scores provide a notion of token *relevance* – detailed in Appendix A.1 – and enable end-to-end learning of both models, letting DoT define the top-K tokens.

Unlike previous soft-masking methods (Bastings et al., 2019; De Cao et al., 2020), ours coincides exactly with removing the input token twhen $P(t|q,T) \rightarrow 0$. We prove this formally in Appendix A.3.

We explore two different pruning strategies: token selection defined as discussed above and column selection where we average all token scores in each column.

3 Experimental Setup

We compare our approach against models using heuristic pruning.

Cell concatenation (CC) The TAPAS model uses a default heuristic to limit the input tokens. The objective of the algorithm is to fit an equal number of tokens for each cell. This is done by first selecting the first token from each cell, then the second and so on until the desired limit is reached.

Heuristic exact match (HEM) (Eisenschlos et al., 2020). This method scores the columns based on their similarity to the question, where similarity is defined by token overlap.

We introduce a notation to clarify the setup: $DoT(1_{type}^{st} \xrightarrow{top-k} 2_{type}^{nd})$. The type correspond to the model size: small (s), medium (m) or large (l) as defined in Turc et al. (2019). For example, $CC \xrightarrow{1024} DoT(s \xrightarrow{256} l)$ denotes a CC preprocessing to select 1024 tokens passed to the DoTmodel: one small pruning model that selects 256 tokens and feeds them into a large task model.

Baselines and DoT (hyper-parameters in Appendix B.1) are initialized from models pre-trained with a MASK-LM task, the intermediate pre-training data (Eisenschlos et al., 2020) and following Herzig et al. (2020) on SQA (Iyyer et al., 2017). The DoT transformers' complexity – detailed in Appendix B.3 – is similar to a normal transformer where only some constants are changed.

We evaluate DoT on three datasets.

WIKISQL (Zhong et al., 2017) is a corpus of 80,654 questions with SQL queries, related to 24,241 Wikipedia tables. Here we train and test in the weakly-supervised setting where the answer to the question is the result of the SQL applied to the table. The metric we use is denotation accuracy.

WIKITQ (Pasupat and Liang, 2015) consists of 22,033 question-answer pairs on 2, 108 Wikipedia tables. The questions are complex and often require comparisons, superlatives or aggregation. The metric we use is the denotation accuracy as computed by the official evaluation script.

TABFACT (Wenhu et al., 2019) contains 118K statements about 16K Wikipedia tables, labeled as either entailed or refuted. The dataset requires both linguistic reasoning and symbolic reasoning with operations such as comparison, filtering or counting. We use the classification accuracy as metric.

In all our experiments we report results for *DoT* using token selection for WIKISQL and TABFACT and a column selection for WIKITQ.

4 **Results**

The baseline TAPAS model outperforms the previous state-of-the-art on all datasets (Table 1): +2.1 for WIKISQL ($CC \xrightarrow{1024}$ TAPAS(l)), +1.07 for TABFACT ($HEM \xrightarrow{512}$ TAPAS(l)), and +1.3 for WIKITQ ($HEM \xrightarrow{1024}$ TAPAS(l)).

Efficiency accuracy trade-off Table 1 reports the accuracy test results along with the average number of processed examples per second NPE/s computed at training time. Using HEM as pre-processing step improves DoT models com-

pared to CC for both WIKISQL and TABFACT. DoT(m) and DoT(s) reach better efficiency accuracy trade-off for WIKISQL: with a small drop of accuracy by 0.4% (respectively 0.7%), they are 3.5 (respectively 4.6) times faster than the best baseline. For TABFACT dataset, DoT is compared to a faster baseline than the one used for WIKISQL as it takes only 512 input tokens instead of 1024. DoT(s) still achieves a good trade-off: with a decrease of 0.4% of accuracy it is 1.5 times faster. Unlike the previous datasets, WIKITQ is a harder task to solve and requires passing more data. By restricting DoT(m) to select only 256 tokens we decrease the accuracy by a bigger drop 3.9% to be 3.5 times faster compared to $HEM \xrightarrow{1024}$ TAPAS(l).

Small task models The previous results, raise the question of whether a smaller task model can reach a similar accuracy. To answer this question, we compare $\xrightarrow{1024}$ $DoT(s \xrightarrow{256} l)$ to $\xrightarrow{1024}$ TAPAS(s) and $\xrightarrow{256}$ TAPAS(l) in Table 2. DoT outperforms the smaller models showing the importance of using both transformers.

5 Analysis

Accuracy for long input sequences To study the long inputs, we bucketize the datasets per example input length. We compare $DoT(m \xrightarrow{256} l)$ to different $CC \rightarrow TAPAS(l)$ models in Table 3. For the bucket > 1024 the DoT model outperforms the 256 and 512 length baselines for all tasks. This indicates that the pruning model extracts two times more relevant tokens than the heuristic CC.

For the bucket [512, 1024], we expect all models to reach a higher accuracy, as we expect lower loss of context than for the bucket > 1024 when applying *CC*. The results shows that *DoT* gives a similar accuracy to $\xrightarrow{512}$ TAPAS for WIKISQL and TABFACT- in the margin error – and a slightly lower accuracy for WIKITQ: The pruning transformer selects only 256 top-*K* tokens compared to $\xrightarrow{512}$ TAPAS that selects twice more. Thus, the task-specific transformer has access to less tokens, therefore to possibly less context that can lead to an accuracy drop. This drop is small compared to $\xrightarrow{256}$ TAPAS baseline drop. *DoT* still outperforms $\xrightarrow{256}$ TAPAS for all datasets.

Pruning relevant tokens We inspect the pruning transformer on the WIKISQL and WIKITQ datasets, where the set of answer tokens is given.

Dataset	WIE	KISQL		TABFACT		WIKITQ			
Model	test accuracy	Best	NPE/s	test accuracy	Best	NPE/s	test accuracy	Best	NPE/s
state-of-the-art	83.9			81.0			51.8 ± 0.6	52.3	
$CC \xrightarrow{256} TAPAS(l)$	76.4 ± 0.3	77.15	1870	75.1 ± 0.3	76.13	1900	44.8 ± 0.5	45.47	1900
$CC \xrightarrow{512} TAPAS(l)$	83.6 ± 0.1	83.65	800	81.3 ± 0.2	81.60	870	52.2 ± 0.5	52.74	810
$CC \xrightarrow{1024} TAPAS(l)$	86.0 ± 0.3	86.6	270	81.6 ± 0.1	81.64	300	53.9 ± 0.2	54.30	270
$CC \xrightarrow{1024} DoT(s \xrightarrow{256} l)$	74.2 ± 3.6	84.27	1250	81.0 ± 0.1	81.17	1300	48.1 ± 2.4	49.47	1250
$CC \xrightarrow{1024} DoT(m \xrightarrow{256} l)$	83.6 ± 0.5	84.67	950	79.0 ± 0.5	81.28	930	50.1 ± 0.5	50.14	950
$HEM \xrightarrow{256} TAPAS(l)$	77.4 ± 0.3	77.97	1870	75.5 ± 0.2	75.80	1900	47.3 ± 0.1	47.70	1900
$HEM \xrightarrow{512} TAPAS(l)$	83.8 ± 0.4	84.75	800	82.0 ± 0.3	82.07	870	52.7 ± 0.4	53.61	810
$HEM \xrightarrow{1024} TAPAS(l)$	85.9 ± 0.0	85.94	270	80.6 ± 0.0	80.6	300	54.0 ± 0.9	54.93	270
$HEM \xrightarrow{1024} DoT(s \xrightarrow{256} l)$	85.3 ± 0.4	85.76	1250	81.6 ± 0.3	81.74	1300	40.9 ± 0.2	41.23	1250
$HEM \xrightarrow{1024} DoT(m \xrightarrow{256} l)$	85.5 ± 0.2	85.82	950	81.8 ± 0.0	81.94	930	40.1 ± 2.4	49.13	950

Table 1: Efficiency accuracy trade-off. We run DoT with token pruning for WIKISQL and TABFACT and column pruning for WIKITQ. The state-of-the-art (detailed in Appendix B.2) corresponds to the models of Min et al. (2019) for WIKISQL, Eisenschlos et al. (2020) for TABFACT and Yin et al. (2020) for WIKITQ. For each dataset, the state-of-the-art, the best baseline model on accuracy, and the DoT models that reach the best accuracy efficiency trade-off are highlighted.

Dataset	WIKISQL		TABFACT		WIKITQ	
Model	test accuracy	NPE/s	test accuracy	NPE/s	test accuracy	NPE/s
$CC \xrightarrow{1024} DoT(m \xrightarrow{256} l)$	83.6 ± 0.5	950	79.0 ± 0.9	930	50.1 ± 0.5	950
$CC \xrightarrow{256} TAPAS(l)$	76.4 ± 0.3	1870	75.1 ± 0.3	1900	44.8 ± 0.5	1900
$CC \xrightarrow{1024} TAPAS(m)$	81.6 ± 0.2	2050	75.1 ± 0.2	2300	42.9 ± 0.3	2020

Table 2: Comparing DoT to smaller models similar to each of its two transformers.

Bucket	Model	WIKISQL	TABFACT	WIKITQ
> 1024	$CC \xrightarrow{512} TAPAS(l)$	24.3 ± 0.1	56.8 ± 2.2	18.8 ± 0.9
	$CC \xrightarrow{256} TAPAS(l)$	5.8 ± 0.2	9.9 ± 1.5	6.9 ± 0.0
	$CC \xrightarrow{1024} DoT(m \xrightarrow{256} l)$	40.1 ± 4.9	69.1 ± 2.5	23.8 ± 0.5
[512, 1024]	$CC \xrightarrow{512} TAPAS(l)$	73.6 ± 0.1	73.0 ± 0.3	42.7 ± 0.6
	$CC \xrightarrow{256} TAPAS(l)$	40.9 ± 0.3	43.9 ± 0.4	18.6 ± 0.1
	$CC \xrightarrow{1024} DoT(m \xrightarrow{256} l)$	72.9 ± 1.8	74.7 ± 0.7	39.1 ± 0.6

Table 3: The denotation accuracy for test, computed over bucketized datasets per sequence length. The pruning transformer prunes efficiently –two times better: $DoT(\xrightarrow{256} l)$ reaches accuracy close and higher than using $CC \xrightarrow{512}$ heuristic with TAPAS(l).

We compute the difference between the answer token scores and the average scores of the top-Ktokens, and report the distribution in Figure 3. The pruning transformer tends to attribute high scores to the answer tokens, suggesting that it learns to answer the downstream question – a positive difference – especially for WIKISQL. The difference is lower for WIKITQ as it is a harder task: The set of answer tokens is larger, especially for aggregation, making their scores closer to the average.

Pruning transformer depth We study the pruning transformer complexity impact on the efficiency accuracy trade-off. Figure 4 compares the results of medium, small and mini models – complexity in Appendix B.3. For all datasets the *mini* model drops drastically the accuracy. The pruning transformer must be deep enough to learn the top-K

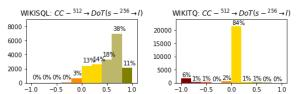


Figure 3: Distribution of the answer token scores minus the average scores of the top-K tokens. The difference is larger when the pruning transformer attributes a higher score to the answer tokens.

tokens and attribute token scores that can be used by the task-specific transformer. For both WIK-ISQL and TABFACT the small model reaches a better accuracy efficiency trade-off: Using a small instead of medium – 4 hidden layers instead of 8 – drops the accuracy by less than 0.4% – in the margin error – while accelerating the model times 1.3. In other words there is no gain of using a more complex model to select the top-K tokens especially when we restrict K to 256.

Restricting K can lead to a drop in the accuracy. Even by increasing the pruning complexity, DoT cannot recover the full drop. This is the case of WIKITQ. This dataset is more complex, it requires more reasoning including operation to run over multiple cells in one column. Thus selecting the top 256 tokens is a harder task compared to previous detests. We reduce the task complexity by using column selection instead of token selection. For this dataset using medium pruning transformer, DoT(m) reaches a better accuracy efficiency tradeoff: 2 points higher in accuracy compared to using a small transformer.

Effects of HEM and CC on DoT Table 1 and Figure 4 compare the effect of using HEM and

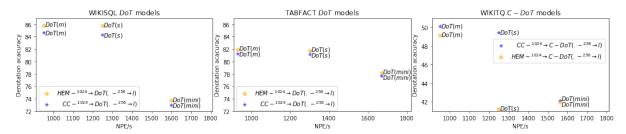


Figure 4: DoT models efficiency accuracy trade-off. The DoT models are displayed according to their accuracy in function of the average number of processed examples par second. The models are faster being closer to the right side of the figures and have higher accuracy being closer to the top. This figure compares the efficiency accuracy trade-off of using different pruning transformers – medium, small and mini – and study the impact of HEM and CC on DoT. We use token selection for both WIKISQL and TABFACT and column selection for WIKITQ.

CC on DoT models. As both heuristics are applied in the pre-processing step, using HEM or CCalong with a similar DoT model, doesn't change the average number of processed examples per second NPE/s computed over the training step. For both WIKISQL and TABFACT we use a token based selection to select the top-K tokens. Combining the token based strategy with HEM, outperforms on accuracy the token pruning DoT combined with CC. For WIKITQ, the top-K pruning is a column based selection. Unlike the token selection the column pruning combined with HEM

6 Related work

Efficient Transformers Improving the computational efficiency of transformer models, especially for serving, is an active research topic. Proposed approaches fall into four categories. The first is to use knowledge distillation, either during the pretraining phase (Sanh et al., 2019), or for building task-specific models (Sun et al., 2019), or for both (Jiao et al., 2020). The second category is to use quantization-aware training during the finetuning phase of BERT models, such as (Zafrir et al., 2019). The third category is to modify the transformer architecture to improve the dependence on the sequence length (Choromanski et al., 2020; Wang et al., 2020). The fourth category is to use pruning strategies such as McCarley (2019), who studied structured pruning to reduce the number of parameters in each transformer layer, and Fan et al. (2020) who used structured dropout to reduce transformer depth at inference time. Our method most closely resembles the last category, but we focus our efforts on shrinking the sequence length of the input instead of model weights. Eisenschlos et al. (2020) explore heuristic methods based on lexical

overlap and apply it to tasks involving tabular data, as we do, but our algorithm is learned end-to-end and more general in nature.

Interpretable NLP Another related line of work attempts to interpret neural networks by searching for rationales (Lei et al., 2016), which are a subset of words in the input text that serve as a justification for the prediction. Lei et al. (2016) learn the rationale as a latent discrete variable inside a computation graph with the REINFORCE method (Williams, 1992). Bastings et al. (2019) propose instead using stochastic computation nodes and continuous relaxations (Maddison et al., 2017), based on reparametrization (Diederik and Max, 2014) to approximate the discrete choice of a rationale from an input text, before using it as input for a classifier. Partially masked tokens are then replaced at the input embedding layer by some linear interpolation. We rely on a soft attention mask instead as a way to partially reduce the information coming from some tokens during training. To the best of our knowledge these methods have not been investigated in the context of semi-structured data such as tables or evaluated with a focus on efficiency.

7 Conclusion

We introduced double transformer (DoT) where an additional small model prunes the input of a larger second model. This accelerates the training and inference time at a low drop in accuracy. As future work we will explore hierarchical pruning and adapt DoT to other semi-structured NLP tasks.

Acknowledgments

We thank Yasemin Altun, William Cohen, Slav Petrov and the anonymous reviewers for their constructive feedback, comments and suggestions.

References

- Rishabh Agarwal, Chen Liang, Dale Schuurmans, and Mohammad Norouzi. 2019. Learning to generalize from sparse and underspecified rewards. In *Proceedings of the 36th International Conference on Machine Learning*, volume 97 of *Proceedings of Machine Learning Research*, pages 130–140. PMLR.
- Jasmijn Bastings, Wilker Aziz, and Ivan Titov. 2019. Interpretable neural predictions with differentiable binary variables. In *Proceedings of the 57th Annual Meeting of the Association for Computational Linguistics*, pages 2963–2977, Florence, Italy. Association for Computational Linguistics.
- Krzysztof Choromanski, Valerii Likhosherstov, David Dohan, Xingyou Song, Andreea Gane, Tamás Sarlós, Peter Hawkins, Jared Davis, Afroz Mohiuddin, Lukasz Kaiser, David Belanger, Lucy Colwell, and Adrian Weller. 2020. Rethinking attention with performers. *CoRR*, abs/2009.14794.
- Pradeep Dasigi, Matt Gardner, Shikhar Murty, Luke Zettlemoyer, and Eduard Hovy. 2019. Iterative search for weakly supervised semantic parsing. In Proceedings of the 2019 Conference of the North American Chapter of the Association for Computational Linguistics: Human Language Technologies, Volume 1 (Long and Short Papers), pages 2669–2680, Minneapolis, Minnesota. Association for Computational Linguistics.
- Nicola De Cao, Michael Sejr Schlichtkrull, Wilker Aziz, and Ivan Titov. 2020. How do decisions emerge across layers in neural models? interpretation with differentiable masking. In *Proceedings of the 2020 Conference on Empirical Methods in Natural Language Processing (EMNLP)*, pages 3243– 3255, Online. Association for Computational Linguistics.
- Jacob Devlin, Ming-Wei Chang, Kenton Lee, and Kristina Toutanova. 2019. BERT: Pre-training of deep bidirectional transformers for language understanding. In Proceedings of the 2019 Conference of the North American Chapter of the Association for Computational Linguistics: Human Language Technologies, Volume 1 (Long and Short Papers), pages 4171–4186, Minneapolis, Minnesota. Association for Computational Linguistics.
- P. Kingma Diederik and Welling Max. 2014. Autoencoding variational bayes. In International Conference on Learning Representations, ICLR 2014, Banff, Canada.
- Julian Eisenschlos, Syrine Krichene, and Thomas Müller. 2020. Understanding tables with intermediate pre-training. In *Findings of the Association for Computational Linguistics: EMNLP 2020*, pages 281–296, Online. Association for Computational Linguistics.

- Angela Fan, Edouard Grave, and Armand Joulin. 2020. Reducing transformer depth on demand with structured dropout. In International Conference on Learning Representations ICLR 2020, Virtual Conference, Formerly Addis Ababa ETHIOPIA.
- Jonathan Herzig, Pawel Krzysztof Nowak, Thomas Müller, Francesco Piccinno, and Julian Eisenschlos. 2020. TaPas: Weakly supervised table parsing via pre-training. In *Proceedings of the 58th Annual Meeting of the Association for Computational Linguistics*, pages 4320–4333, Online. Association for Computational Linguistics.
- Mohit Iyyer, Wen-tau Yih, and Ming-Wei Chang. 2017. Search-based neural structured learning for sequential question answering. In *Proceedings of the* 55th Annual Meeting of the Association for Computational Linguistics (Volume 1: Long Papers), pages 1821–1831, Vancouver, Canada. Association for Computational Linguistics.
- Xiaoqi Jiao, Yichun Yin, Lifeng Shang, Xin Jiang, Xiao Chen, Linlin Li, Fang Wang, and Qun Liu. 2020. TinyBERT: Distilling BERT for natural language understanding. In *Findings of the Association* for Computational Linguistics: EMNLP 2020, pages 4163–4174, Online. Association for Computational Linguistics.
- Tao Lei, Regina Barzilay, and Tommi Jaakkola. 2016. Rationalizing neural predictions. In Proceedings of the 2016 Conference on Empirical Methods in Natural Language Processing, pages 107–117, Austin, Texas. Association for Computational Linguistics.
- Chen Liang, Mohammad Norouzi, Jonathan Berant, Quoc V Le, and Ni Lao. 2018. Memory augmented policy optimization for program synthesis and semantic parsing. In *Advances in Neural Information Processing Systems*, volume 31. Curran Associates, Inc.
- Yinhan Liu, Myle Ott, Naman Goyal, Jingfei Du, Mandar Joshi, Danqi Chen, Omer Levy, Mike Lewis, Luke Zettlemoyer, and Veselin Stoyanov. 2019. Roberta: A robustly optimized BERT pretraining approach. *CoRR*, abs/1907.11692.
- Chris J. Maddison, Andriy Mnih, and Yee Whye Teh. 2017. The concrete distribution: A continuous relaxation of discrete random variables. In 5th International Conference on Learning Representations, ICLR 2017, Toulon, France, Conference Track Proceedings.
- J. S. McCarley. 2019. Pruning a bert-based question answering model. *CoRR*, abs/1910.06360.
- Sewon Min, Danqi Chen, Hannaneh Hajishirzi, and Luke Zettlemoyer. 2019. A discrete hard EM approach for weakly supervised question answering. In Proceedings of the 2019 Conference on Empirical Methods in Natural Language Processing and the

9th International Joint Conference on Natural Language Processing (EMNLP-IJCNLP), pages 2851– 2864, Hong Kong, China. Association for Computational Linguistics.

- Panupong Pasupat and Percy Liang. 2015. Compositional semantic parsing on semi-structured tables. In Proceedings of the 53rd Annual Meeting of the Association for Computational Linguistics and the 7th International Joint Conference on Natural Language Processing (Volume 1: Long Papers), pages 1470–1480, Beijing, China. Association for Computational Linguistics.
- Alec Radford, Jeffrey Wu, Rewon Child, David Luan, Dario Amodei, and Ilya Sutskever. 2019. Language models are unsupervised multitask learners. *OpenAI Blog*, 1(8):9.
- Victor Sanh, Lysandre Debut, Julien Chaumond, and Thomas Wolf. 2019. Distilbert, a distilled version of bert: smaller, faster, cheaper and lighter. *The 5th Workshop on Energy Efficient Machine Learning and Cognitive Computing (EMC2) Co-located with NeurIPS 2019, Vancouver, Canada.*
- Qi Shi, Yu Zhang, Qingyu Yin, and Ting Liu. 2020. Learn to combine linguistic and symbolic information for table-based fact verification. In *Proceedings of the 28th International Conference on Computational Linguistics*, pages 5335–5346, Barcelona, Spain (Online). International Committee on Computational Linguistics.
- Siqi Sun, Yu Cheng, Zhe Gan, and Jingjing Liu. 2019. Patient knowledge distillation for BERT model compression. In Proceedings of the 2019 Conference on Empirical Methods in Natural Language Processing and the 9th International Joint Conference on Natural Language Processing (EMNLP-IJCNLP), pages 4323–4332, Hong Kong, China. Association for Computational Linguistics.
- Iulia Turc, Ming-Wei Chang, Kenton Lee, and Kristina Toutanova. 2019. Well-read students learn better: The impact of student initialization on knowledge distillation. *CoRR*, abs/1908.08962.
- Ashish Vaswani, Noam Shazeer, Niki Parmar, Jakob Uszkoreit, Llion Jones, Aidan N Gomez, Łukasz Kaiser, and Illia Polosukhin. 2017. Attention is all you need. In *Advances in Neural Information Processing Systems*, volume 30. Curran Associates, Inc.
- Bailin Wang, Ivan Titov, and Mirella Lapata. 2019. Learning semantic parsers from denotations with latent structured alignments and abstract programs. In Proceedings of the 2019 Conference on Empirical Methods in Natural Language Processing and the 9th International Joint Conference on Natural Language Processing (EMNLP-IJCNLP), pages 3774– 3785, Hong Kong, China. Association for Computational Linguistics.

- Sinong Wang, Belinda Z. Li, Madian Khabsa, Han Fang, and Hao Ma. 2020. Linformer: Self-attention with linear complexity. *CoRR*, abs/2006.04768.
- Chen Wenhu, Wang Hongmin, Chen Jianshu, Zhang Yunkai, Wang Hong, Li Shiyang, Zhou Xiyou, and Yang Wang William. 2019. Tabfact: A large-scale dataset for table-based fact verification. In International Conference on Learning Representations ICLR 2019, New Orleans.
- Ronald J. Williams. 1992. Simple statistical gradientfollowing algorithms for connectionist reinforcement learning. *Machine Learning*, 8(3–4):229–256.
- Xiaoyu Yang, Feng Nie, Yufei Feng, Quan Liu, Zhigang Chen, and Xiaodan Zhu. 2020. Program enhanced fact verification with verbalization and graph attention network. In *Proceedings of the 2020 Conference on Empirical Methods in Natural Language Processing (EMNLP)*, pages 7810–7825, Online. Association for Computational Linguistics.
- Pengcheng Yin, Graham Neubig, Wen-tau Yih, and Sebastian Riedel. 2020. TaBERT: Pretraining for joint understanding of textual and tabular data. In Proceedings of the 58th Annual Meeting of the Association for Computational Linguistics, pages 8413– 8426, Online. Association for Computational Linguistics.
- Ofir Zafrir, Guy Boudoukh, Peter Izsak, and Moshe Wasserblat. 2019. Q8bert: Quantized 8bit bert. The 5th Workshop on Energy Efficient Machine Learning and Cognitive Computing (EMC2) Co-located with NeurIPS 2019, Vancouver, Canada.
- Hongzhi Zhang, Yingyao Wang, Sirui Wang, Xuezhi Cao, Fuzheng Zhang, and Zhongyuan Wang. 2020. Table fact verification with structure-aware transformer. In Proceedings of the 2020 Conference on Empirical Methods in Natural Language Processing (EMNLP), pages 1624–1629, Online. Association for Computational Linguistics.
- Victor Zhong, Caiming Xiong, and Richard Socher. 2017. Seq2sql: Generating structured queries from natural language using reinforcement learning. *CoRR*, abs/1709.00103.
- Wanjun Zhong, Duyu Tang, Zhangyin Feng, Nan Duan, Ming Zhou, Ming Gong, Linjun Shou, Daxin Jiang, Jiahai Wang, and Jian Yin. 2020. Logical-FactChecker: Leveraging logical operations for fact checking with graph module network. In Proceedings of the 58th Annual Meeting of the Association for Computational Linguistics, pages 6053–6065, Online. Association for Computational Linguistics.

Appendix

A DoT model

A.1 Attention scores defines the meaning of relevant tokens.

We study, the updates of the pruning scores according to the attention scores needs. We note the set of relevant tokens R. The output probability given by the pruning transformer is in (0, 1) making s_t in $(-\infty, 0)$. Lets suppose that the token t is not needed to answer the question, then the attention scores are decreased $z^{\langle i,t,t'\rangle|s_t} \to -\vec{\infty}$ for all the tokens $t' \in R$ for all the layers i. The model updates both parts of $z^{\langle i,t,t'\rangle|s_t} = -\vec{\infty}$. Thus, the meaning of relevant token is defined by the attention scores updates: The pruning scores decreases for non relevant tokens and increase for relevant ones.

A.2 DoT loss

The DoT loss is similar to TAPAS model loss – noted as $J_{SA} = J_{aggr} + \beta J_{scalar}$ in (Herzig et al., 2020) – computed over the task-specific transformer where the attention scores are modified. More precisely, we modify only the scalar loss of the task specific model J_{scalar} . We incorporate the pruning scores $S = \{s_t \forall t \in T_{top_k=256}\}$, and we note $J_{scalar|S}$. The DoT loss is then compute only over the top-K tokens: $J_{DoT} = J_{aggr} + \beta J_{scalar|S}$.

For TABFACT dataset, Eisenschlos et al. (2020) modified the TAPAS loss – used for QA tasks – to adapt it to the entailment task: Aggregation is not used, instead, one hidden layer is added as output of the [CLS] token to compute the probability of Entailment. We use a similar loss for TABFACT where the attention scores are modified.

A.3 Feed-forward pass: Safe use of shorter inputs for the task-specific transformer

The top-K selection enables the use of shorter inputs for the task-specific. We prove that using input length equal to K is equivalent to using input length higher than K, without any loss of context. Note that the pruning scores are the same for both inputs, where the top-K are scored non-zero and we impose the other tokens to be scored zero.

Theorem A.1. Given a transformer and a set of tokens as input I. Let t be one of the input tokens $t \in I$. If the transformer verifies the following conditions, that holds for all layers i.

- 1. $\forall t' \in I$ that attends to t, , $z^{\langle i,t,t' \rangle} = -\vec{\infty}$.
- 2. For t attends to any $t' \in I$, $z^{\langle i,t',t\rangle} = -\tilde{\infty}$.

Then applying this transformer on I is equivalent to applying it on $I - \{t\}$

Proof. We look at the different use cases.

 $\forall i \text{ layers, any token } t' \in I - \{t\} \text{ attending to any token } t'' \in I - \{t\}: \text{ the soft-max scores } a^{\langle i,t',t'' \rangle}$ have the same formula using $I \text{ or } I - \{t\}$ as input.

Lets fix t' = t. The token t attending to any token $t'' \in I$: The first condition 1 gives $\forall t''$ that attends to t, $z^{\langle i,t,t''\rangle} = -\vec{\infty}$. That follows $exp(z^{\langle i,t,t''\rangle}) = \vec{0}$ then $a^{\langle i,t,t''\rangle} = \vec{0}$.

Similarly, if t' = t. Any token $t'' \in I$ attending to t: The second condition 2 gives $\forall t'$ that attends to t, $z^{\langle i,t,t''\rangle} = -\vec{\infty}$. That follows $exp(z^{\langle i,t',t\rangle}) = \vec{0}$ then $a^{\langle i,t',t\rangle} = \vec{0}$.

Remark. Given a transformer and a set of tokens as input I. Let t be one of the input tokens $t \in I$ with t is not selected by the pruning transformer scored zero – not the first-k tokens. Using DoT, $s_t = -\infty$. That follows $z^{\langle i,t,t' \rangle} = -\overline{\infty}$.

The case t' = t, for any token $t'' \in I$ attending to t we have: $\forall i \neq 0$, the input $E_t = \sum_{t'' \in I} a^{\langle i,t,t'' \rangle}$. As $z^{\langle i,t,t' \rangle} = -\infty$, $E_t = \vec{0}$, E_t zero out all the variables making $exp(z^{\langle i,t',t \rangle})$ a constant and $a^{\langle i,t',t \rangle}$ independent of t'. This is equivalent to $\forall i \neq 0, t$ doesn't attend to any $t' \in I$.

Only for the first layer i = 0, we add an approximation to drop the attention (t attending to $t' \in I$). We consider the impact of t on the full attention is small as we stuck multiple layers. We experimented with a task-specific model with a big input length > k and compare it to a task-specific model with input length = k. The two models gives similar accuracy. In our experiment we report only the results for the model with input length = k.

This makes the attention scores similar to the ones computed over $t \notin I$.

B Experiments

In all the experiment we report the median accuracy and the error margin computed over 3 runs. We estimate the error margin as half the inter quartile range, that is half the difference between the 25^{th} and 75^{th} percentiles.

B.1 Models hyper-parameters

We do not perform hyper-parameters search for DoT models we use the same as TAPAS baselines.

Dataset	lr	ρ	hidden dropout	attention dropout	num steps
WIKISQL	$6e^{-5}$	0.14	0.1	0.1	50,000
TABFACT	$2e^{-5}$	0.05	0.07	0.0	80,000
WIKITQ	$1.9e^{-5}$	0.19	0.1	0.1	50,000

Table 4: Hyper-parameters used per dataset. Reports the learning rate (lr), the warmup ratio (ρ), the hidden dropout, the attention dropout and the number of training steps (num steps) used for each dataset. These hyper-parameters are the same for all the baselines and DoT models.

For WIKISQL and WIKITQ we use the same hyper-parameters as the one used by (Herzig et al., 2020) and for TABFACT the one used by (Eisenschlos et al., 2020). Baselines and *DoT* are initialized from models pre-trained with a MASK-LM task and on SQA(Iyyer et al., 2017) following Herzig et al. (2020).

We report the models hyper parameters used for TAPAS baselines and DoT in Table 4. The hyper-parameters are fixed independently of the pre-processing step or the input size: For all the pre-processing input lengths – {256, 512, 1024}–, for both CC and HEM we use the same hyperparameters. Additionally, we use an Adam optimizer with weight decay for all the baselines and DoT models –the same configuration as BERT.

B.2 state-of-the-art

We report state-of-the-art for the three datasets in Table 5.

B.3 Models complexity

In all our experiments we use different transformer sizes called large, medium, small and mini. These models correspond to the BERT open sourced model sizes described in Turc et al. (2019). We report all models complexity in Table 6. The sequence length changes the total number of used parameters. The formula to count the number of parameters is given by Table 7. The number of used parameters equals to $V \times H + (2+3L)I \times H + I + (256 * 4 + 17 + 9L)H + (1 + 2L \times H) \times Hi$. The number of parameters of each model is reported in Table 8

The number of parameters is not proportional to the computational time as multiple operations involves multiplying tensors of shapes $[I, H] \times [H, H]$.

C Analysis

We report additional results for the analysis.

Model	test accuracy
(Agarwal et al., 2019) MeRL	74.8 ± 0.2
(Liang et al., 2018) MAPO (ensemble of 10)	74.9
(Wang et al., 2019)	79.3
$CC \xrightarrow{512} TAPAS(l)$ (Herzig et al., 2020)	83.6
(Min et al., 2019)	83.9
(a) state-of-the-art WIKISQL	

Model	test accuracy
(Zhong et al., 2020) LFC (LPA)	71.6
(Zhong et al., 2020) LFC (Seq2Action)	71.7
(Shi et al., 2020) HeterTFV	72.3
(Zhang et al., 2020) SAT	73.2
(Yang et al., 2020) ProgVGAT	74.4
$CC \xrightarrow{512} TAPAS(l)$ (Eisenschlos et al., 2020)	81.0

(h)	state-of-the-art TABFACT	
(D)	State-of-the-art TABFACT	

Model	test accuracy
(Agarwal et al., 2019) MeRL	44.1 ± 0.2
(Dasigi et al., 2019) Iterative Search (best)	44.3
(Wang et al., 2019)	44.5
(Liang et al., 2018) MAPO (ensembled-10)	46.3
(Agarwal et al., 2019) MeRL ensemble of 10 models	46.9
$CC \xrightarrow{512} TAPAS(l)(Herzig et al., 2020)$	48.8
(Yin et al., 2020) $MAPO + TABERT(l)(K = 3)$	51.8 ± 0.6

(c) state-of-the-art WIKITQ

Table 5: state-of-the-art accuracy on test set.

Model	#L	H	#Hs	Hi
large	24	1024	16	4096
medium	8	512	8	2048
small	4	512	8	2048
mini	4	256	4	1024

Table 6: Models complexity with #L is the number of layers, #Hs the number of heads, H the embedding size and Hi the intermediate size.

Num layers \times Module	Tensor	Shape
1×Embedding	embeddings.word_embeddings	[V, H]
	embeddings.position_embeddings	[I, H]
	embeddings.token_type_embeddings	[3, H]
		+[2, H]
		+[10, H]
		+4[256, H]
	embeddings.LayerNorm	[H]
		+[I]
L×Transformer	encoder.layer.0.attention.self.query.kernel	[I, H]
	encoder.layer.0.attention.self.query.bias	[H]
	encoder.layer.0.attention.self.key.kernel	[I, H]
	encoder.layer.0.attention.self.key.bias	[H]
	encoder.layer.0.attention.self.value.kernel	[I, H]
	encoder.layer.0.attention.self.value.bias	[H]
	encoder.layer.0.attention.output.dense.kernel	[H, H]
	encoder.layer.0.attention.output.dense.bias	[H]
	encoder.layer.0.attention.output.LayerNorm	[H]
		+[H]
	encoder.layer.0.intermediate.dense.kernel	[H, Hi]
	encoder.layer.0.intermediate.dense.bias	[Hi]
	encoder.layer.0.output.dense.kernel	[Hi, H]
	encoder.layer.0.output.dense.bias	[H]
	encoder.layer.0.output.LayerNorm	[H]
		+[H]
$1 \times $ Pooler	pooler.dense.kernel	[I, H]
	pooler.dense.bias	[H]

Table 7: Parameters counts. Let H be the hidden embedding size, L the number of layers, Hi the intermediate size, V = 30522 the vocabulary size and I the input size. We report the used parameters based on tensors shape for TAPAS models.

Model	Parameters count				
	$CC \xrightarrow{256}$	$CC \xrightarrow{512}$	$CC \xrightarrow{1024}$		
TAPAS(mini)	11.1M	12.0M	13.8M		
TAPAS(s)	26.4M	28.2M	31.9M		
TAPAS(m)	36.3M	39.7M	46.6M		
TAPAS(l)	253.2M	272.6M	311.4M		
$DoT(mini \xrightarrow{256} l)$	264.3M	265.3M	267.1M		
$DoT(s \xrightarrow{256} l)$	279.6M	281.5M	285.1M		
$DoT(m \xrightarrow{256} l)$	289.6M	293M	299.8M		

Table 8: The parameters count for the different models. M refers to millions. The number of parameters is the same using HEM or CC. The column based DoT models have the same number of parameters than the token based DoT models.

Bucket	Model	WIKISQL	TABFACT	WIKITQ
> 1024	$CC \xrightarrow{1024} TAPAS(l)$	54.7 ± 1.0	74.1 ± 1.5	30.7 ± 0.9
	$CC \xrightarrow{512} TAPAS(l)$	24.3 ± 0.1	56.8 ± 2.2	18.8 ± 0.9
	$CC \xrightarrow{256} TAPAS(l)$	5.8 ± 0.2	9.9 ± 1.5	6.9 ± 0.0
	$CC \xrightarrow{1024} DoT(m \xrightarrow{256} l)$	40.1 ± 4.9	69.1 ± 2.5	23.8 ± 0.5
[512, 1024]	$CC \xrightarrow{1024} TAPAS(l)$	86.1 ± 0.5	78.0 ± 0.4	48.2 ± 0.1
	$CC \xrightarrow{512} TAPAS(l)$	73.6 ± 0.1	73.0 ± 0.3	42.7 ± 0.6
	$CC \xrightarrow{256} TAPAS(l)$	40.9 ± 0.3	43.9 ± 0.4	18.6 ± 0.1
	$CC \xrightarrow{1024} DoT(m \xrightarrow{256} l)$	72.9 ± 1.8	74.7 ± 0.7	39.1 ± 0.6
[256, 512]	$CC \xrightarrow{1024} TAPAS(l)$	87.0 ± 0.0	80.3 ± 0.2	56.1 ± 0.4
	$CC \xrightarrow{512} TAPAS(l)$	88.2 ± 0.1	81.1 ± 0.2	56.5 ± 1.1
	$CC \xrightarrow{256} TAPAS(l)$	78.5 ± 0.7	71.4 ± 0.3	50.2 ± 0.8
	$CC \xrightarrow{1024} DoT(m \xrightarrow{256} l)$	86.4 ± 0.7	78.4 ± 0.5	53.1 ± 0.5
< 256	$CC \xrightarrow{1024} TAPAS(l)$	87.7 ± 0.0	82.2 ± 0.1	58.7 ± 0.2
	$CC \xrightarrow{512} TAPAS(l)$	88.2 ± 0.3	83.2 ± 0.0	60.2 ± 1.0
	$CC \xrightarrow{256} TAPAS(l)$	88.4 ± 1.1	82.1 ± 0.2	59.1 ± 0.7
	$CC \xrightarrow{1024} DoT(m \xrightarrow{256} l)$	87.8 ± 0.2	79.9 ± 0.5	57.3 ± 0.6

Table 9: The denotation accuracy for test, computed over bucketized datasets per sequence length.

C.1 Pruning transformer enables reaching high accuracy for long input sequences

To study the model accuracy on different input sequence lengths, we bucketize the datasets. Table 9 reports the accuracy results computed over the test set for all buckets. We use $DoT(m \xrightarrow{256} l)$ model for the three datasets, a token based pruning for both WIKISQL and TABFACT and a column based pruning for WIKISQL. For a length > 1024, the *DoT* model outperforms the 256 and 512 length baselines for all tasks. For the bucket [512, 1024], DoT model gives close results to 512 length baseline. This indicates that the pruning model extracts twice more relevant tokens than the heuristic CC. For smaller input lengths the baseline models outperform DoT. One cause could be the hyper-parameters tuning as we do not tune the hyper parameters for DoT.

C.2 Choice of joint learning: Is it better to impose the meaning of relevant tokens?

According to the analysis done in Section 5, the pruning model –jointly learned– is selecting the tokens to solve the main task. This raises a question of whether adding a pruning loss similar to the task-specific loss can improve the end-toend accuracy. We not $J_{pruning-scalar}$ the pruning loss and $J_{task-specific-scalar}$ the task-specific loss. Both are similar to J_{scalar} defined by (Herzig et al., 2020) where the attention scores are not affected by the pruning scores. We additionally not $J_{task-specific-scalar}|_S$ the task specific loss affected by the set of pruning scores S.

We compare the joint learning model J-DoT(.) – defined in Appendix A.2 – to a model learned using an additional pruning loss P- $DoT(.) = J_{aggr} + \beta(J_{task-specific-scalar} + J_{pruning-scalar})$, and another using both PJ- $DoT(.) = J_{aggr} + \beta(J_{task-specific-scalar}|S + J_{pruning-scalar})$. Table 10 shows that for both WIKISQL and WIK-ITQ joint learning achieves higher accuracy for similar efficiency. For TABFACT the median is in the margin error but the best model using the joint learning outperforms the other learning strategies.

D All models results

We report all DoT results in Table 11. C - DoT indicates the column based selection: For each token from one column, the pruning score attributes a column score instead of a token score. The column score is computed as an average of its tokens' scores.

Dataset	WIKISQL			TABFACT			WIKITQ		
Model	test accuracy	Best	NPE/s	test accuracy	Best	NPE/s	test accuracy	Best	NPE/s
$CC \xrightarrow{1024} P\text{-}DoT(m \xrightarrow{256} l)$	80.4 ± 0.6	82.11	950	79.7 ± 0.5	80.20	930	43.5 ± 0.6	44.54	950
$CC \xrightarrow{1024} PJ\text{-}DoT(m \xrightarrow{256} l)$		83.21		78.0 ± 0.3	78.41	930	46.4 ± 0.8	48.43	950
$CC \xrightarrow{1024} J$ - $DoT(m \xrightarrow{256} l)$	83.6 ± 0.5	84.67	950	79.0 ± 0.5	81.28	930	50.1 ± 0.5	50.14	950

Table 10: Test denotation accuracy using different DoT training losses. We compare a joint learning J-DoT model – that enables the back propagation of the pruning transformer by modifying the attention scores – to two different DoT models where we modify the learning strategy. P-DoT disables the buck-propagation to the pruning transformer through the attention scores, instead it uses an additional pruning loss similar to the task-specific loss. The second strategy, JP-DoT is a hybrid method where the joint learning is used along with an additional pruning loss. J-DoT achieves higher accuracy for similar efficiency, for both WIKISQL and WIKITQ. For TABFACT the median is in the margin error but the best model using the joint learning outperforms the other learning strategies.

Dataset	WIKISQL			TABFACT			WIKITQ		
Model	test accuracy	Best	NPE/s	test accuracy	Best	NPE/s	test accuracy	Best	NPE/s
state-of-the-art	83.9	_	_	81.0	_	_	51.8 ± 0.6	52.3	-
$CC \xrightarrow{1024} TAPAS(s)$	74.6 ± 0.1	74.69	3900	73.3 ± 0.1	73.40	4400	36.0 ± 0.4	36.92	3800
$CC \xrightarrow{1024} \text{TAPAS}(m)$	81.6 ± 0.2	81.55	2050	75.1 ± 0.2	75.75	2300	42.9 ± 0.3	43.67	2020
$CC \xrightarrow{256} TAPAS(l)$	76.4 ± 0.3	77.15	1870	75.1 ± 0.3	76.13	1900	44.8 ± 0.5	45.47	1900
$CC \xrightarrow{512} TAPAS(l)$	83.6 ± 0.1	83.65	800	81.3 ± 0.2	81.60	870	52.2 ± 0.5	52.74	810
$CC \xrightarrow{1024} TAPAS(l)$	86.0 ± 0.3	86.6	270	81.6 ± 0.1	81.64	300	53.9 ± 0.2	54.30	270
$HEM \xrightarrow{256} TAPAS(l)$	77.4 ± 0.3	77.97	1870	75.5 ± 0.2	75.80	1900	47.3 ± 0.1	47.70	1900
$HEM \xrightarrow{512} TAPAS(l)$	83.8 ± 0.4	84.75	800	82.0 ± 0.3	82.07	870	52.7 ± 0.4	53.61	810
$HEM \xrightarrow{1024} TAPAS(l)$	85.9 ± 0.0	85.94	270	80.6 ± 0.0	80.6	300	54.0 ± 0.9	54.93	270
$CC \xrightarrow{1024} DoT(mini \xrightarrow{256} l)$	72.8 ± 0.8	73.01	1600	77.2 ± 0.5	77.72	1670	37.4 ± 0.9	39.48	1600
$CC \xrightarrow{1024} DoT(s \xrightarrow{256} l)$	74.2 ± 3.6	84.27	1250	81.0 ± 0.1	81.17	1300	40.8 ± 0.4	42.15	1250
$CC \xrightarrow{1024} DoT(m \xrightarrow{256} l)$	83.6 ± 0.5	84.67	950	79.0 ± 0.5	81.28	930	42.4 ± 0.5	43.44	950
$HEM \xrightarrow{1024} DoT(mini \xrightarrow{256} l)$	73.4 ± 0.1	73.70	1600	77.6 ± 0.2	78.19	1670	39.2 ± 0.3	39.8	1600
$HEM \xrightarrow{1024} DoT(s \xrightarrow{256} l)$	85.3 ± 0.4	85.76	1250	81.6 ± 0.3	81.74	1300	42.1 ± 0.7	42.15	1250
$HEM \xrightarrow{1024} DoT(m \xrightarrow{256} l)$	85.5 ± 0.2	85.82	950	81.8 ± 0.0	81.94	930	48.2 ± 1.8	48.46	950
$CC \xrightarrow{1024} C - DoT(mini \xrightarrow{256} l)$	72.0 ± 1.1	74.06	1560	77.3 ± 4.8	77.61	1600	41.0 ± 0.4	42.13	1560
$CC \xrightarrow{1024} C - DoT(s \xrightarrow{256} l)$	74.3 ± 0.1	74.49	1250	77.2 ± 4.9	78.04	1300	48.1 ± 2.4	49.47	1250
$CC \xrightarrow{1024} C - DoT(m \xrightarrow{256} l)$	73.9 ± 0.2	7454	950	78.3 ± 0.7	80.12	930	50.1 ± 0.5	50.14	950
$HEM \xrightarrow{1024} C - DoT(mini \xrightarrow{256} l)$	72.0 ± 1.1	74.06	1560	78.1 ± 4.8	78.13	1600	41.5 ± 0.1	41.99	1560
$HEM \xrightarrow{1024} C - DoT(s \xrightarrow{256} l)$	74.5 ± 0.8	74.72	1250	58.5 ± 0.3	59.19	1300	40.9 ± 0.2	41.23	1250
$HEM \xrightarrow{1024} C - DoT(m \xrightarrow{256} l)$	74.3 ± 2.1	74.56	950	77.3 ± 0.1	77.71	930	40.1 ± 2.4	49.13	950

Table 11: Summary of all the experiments' results on the accuracy efficiency trade-off. The state-of-the-art (detailed in Appendix B.2) correspond to the values of (Min et al., 2019) for WIKISQL, (Eisenschlos et al., 2020) for TABFACT and (Yin et al., 2020) for WIKITQ. For each dataset, the state-of-the-art, the best baseline model on accuracy, and the DoT models that reach the best accuracy efficiency trade-off are highlighted.